

AUDIENCE 2014 MEASUREMENT


Monetizing Second Screen with Holistic Viewer Insight



Bill Harvey
Co-Founder and
Strategic Advisor

TiVo Research

@billharveymedia



David Poltrack
Chief Research Officer

CBS Corporation













Agenda

Second screen usage is rampant

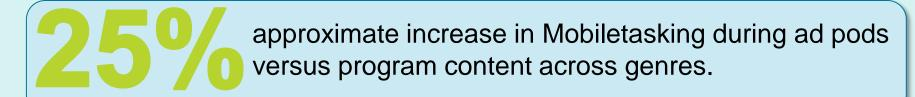
What are its effects?

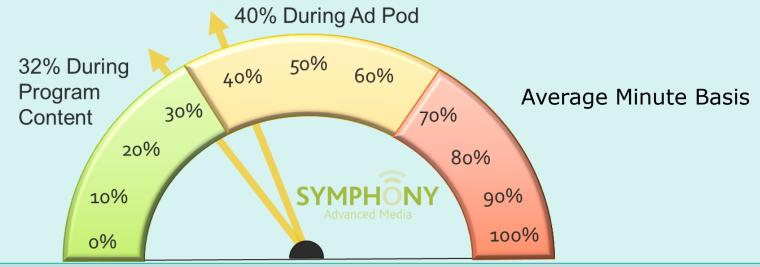
 How can the industry benefit the most from this phenomenon?

Mobiletasking lower during program



Mobiletasking – any use of second screen while TV viewing

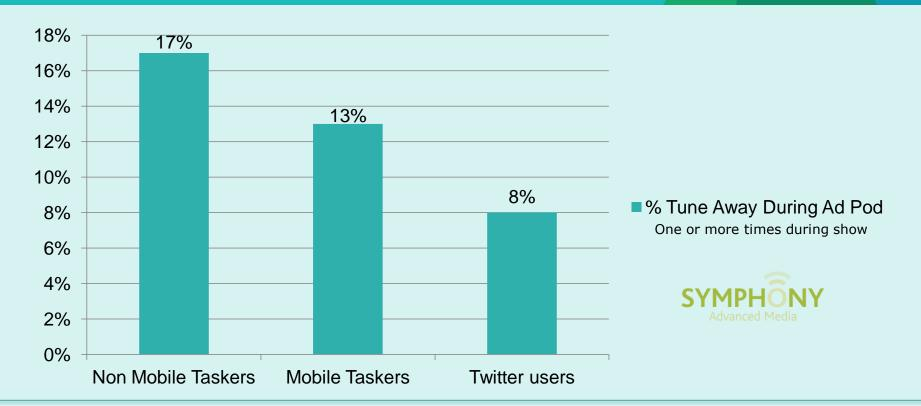






Mobiletasking Especially Tweeting Make Shows Stickier





Socialtasking increases ad recall

Corroborates Ipsos/Innerscope biometric/eye tracking study 2012 (Wakshlag) Which found that watching TV together (even distantly) → +30% Engagement



Ad Recognition – Cross Brand Norm

Having another

Q. After viewing the commercial, do you recall seeing it on television in the last two weeks?



person watching with you (even by device)

makes TV more

effective.

Wakshlag also found that sync app with program + ad increased recall even higher.

		% Who Rec	all Ad	% Lift Vs. Control
Control		† †	16%	
Exposed	No Mobiletasking	† † †	28%	+75%
	Any Mobiletasking	* * *	27%	+69%
	Any Socialtasking	***	31%	+94%
	Any Gametasking	† † †	27%	+69%
	facebook.	* * * * *	32%	+100%

Source: Symphony Advanced Media



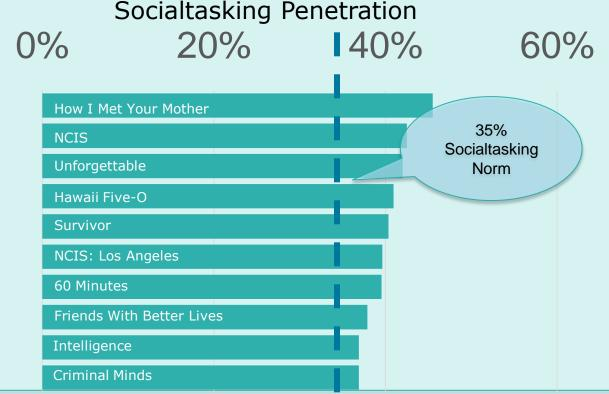
Actionable – especially in Programmatic Buying

Presenters to work with brands in ROI studies to calibrate weighting of social and other new metrics related to higher ROI in media buying



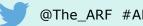


Identify advertising opportunities in highly social/mobile programs to aid ad recall through the use of SymphonyAM's passive Socialtasking Ranker.



Source: Symphony Advanced Media

Week of 3/31/2014



Where brand and program likers heavily overlapped, consider program/ad sync app



How do you know which programs are worth the extra effort of a sync app?

Show	Top Brand Affinity
How I Met Your Mother	Hyundai USA
NCIS	Ziploc
Unforgettable	Popchips
Hawaii Five-0	King's Hawaiian Bread
Survivor	Betty Crocker
NCIS: Los Angeles	Ziploc
60 Minutes	Ford
Friends with Better Lives	Milky Way
Intelligence	Thomas' Bread
Criminal Minds	Betty Crocker



Programmatic Vision: ROI Calibrated Weights on the CPM (TRA already calibrated)



Recommendation: In selecting media, create a compound weight for all factors known or suspected to predict ROI lift

As illustrated below with actual data - factors must be orthogonal or multiple regression weighting applied

T:\ /a:			
TiVo Research	SYMPHONY Advanced Media	Affinity	Answers

PROGRAM	BRAND	PURCHASE INDEX	SOCIAL INDEX	AFFINITY INDEX	ROI VALUE WEIGHT
How I Met Your Mother	Hyundai	119.0	131.4	114.3	179
NCIS	Ziploc	108.1	121.4	238.0	312
Survivor	Betty Crocker	112.9	117.1	142.7	189
				AVERAGE	277

X% lift in TRA TTI metric→0.7X lift in ROI

Second Screen Industry Recommendations



- Use ROI Calibrated Value Weighting in media selection
 - Purchaser density, socialtasking, affinity
 - Continue research to optimize weights for max ROI lift
- Maximize benefit to advertiser by crossover content
 - Social on both screens simultaneously
 - Offers on both screens simultaneously
- Increase involvement with program
 - Side notes about places, cars, weapons, apparel in scene, music, history on second screen
 - Thoughts going through characters' heads on second screen
 - Creatives must rule to optimize immersion in storyline